Wysall Holy Trinity Good Shepherd window

Aim: The hear the story of the Good Shepherd and the Lost Sheep

Objective: Pupils will hear the story and think about what it feels like to be lost and found.

Curriculum links: KS1 Story and Belonging

Activity: The children will find lost sheep, look at the window, hear the story and make sheep of their own to remind them of Jesus the Good Shepherd.

Resources: Cut out paper sheep A piece of green fabric to act as a sheep pen Children's Bible Materials for making sheep

Information for Leader

This session is based on the window above the North Door, with the picture of the Good Shepherd. The walls in that part of the church are the oldest in the building, but the glass is from the 20^{th} century. Before the children arrive you will need to hide some small cut out sheep around the church.

Introduction (5 mins)

• As the children enter the church invite them to sit in chairs near the back of church, where they will be able to see the window above the north door. Once the children have taken their coats off and settled on the chairs and you have introduced yourself and welcomed them to Holy Trinity Church, tell them that there are some sheep hidden around the church. Ask if they can help you find them. You will need to remind them not to run and ask that when they have found a sheep they bring it back to you to put back in the sheep pen. When you think they have found most of the sheep, and have had the opportunity to have a look round the church bring them back to the chairs.

Activity (20 mins)

- Thank the children for finding the sheep for you. Count them to make sure they are all there. Ask who usually looks after sheep a shepherd. There is a window with a picture of a shepherd in the church; did anyone see it while they were looking for the sheep? They are sitting by the oldest part of the building and the window with the shepherd is just above the door. The shape of the window is really old, but the glass is much newer. How do we know this is a shepherd? (holding a sheep and a shepherd's crook and he is surrounded by sheep) There is a story Jesus told about a shepherd does anyone know it?
- Jesus told this story to a group of people who thought he was doing something wrong. He had been talking to some bad people and the others thought he should only talk to good people. So, Jesus told this story to try and explain why he had been talking to the bad people. See if you can understand why he was talking to the bad people while I read the story.
- Read the story of the Lost Sheep from a children's Bible. Some will give an explanation of the parable, if
 yours doesn't you need to be prepared to add one. If you would like a more creative way of telling the story
 visit http://bible4schools.org/files/files/shoebox_story_lost_sheep_4-5_yrs.pdf



heritage learning welcome



- Ask the children why they think Jesus told that story. He wanted to say that everyone was important to God
 and that Jesus had come to see the bad people as well as the good. He loves us when we are bad as well
 as when we are good. The lost sheep is like the bad people, who end up with no-one to talk to and look after
 them. Jesus is like a good shepherd in that he will look for the lost sheep/people. So the window is of Jesus
 as the Good Shepherd. We know it is Jesus in the window because he has a halo around his head.
- Make sheep with the children there are plenty of ideas of how to do this at: <u>www.artistshelpingchildren.org/lambsheepartscraftsideaskidsforspring.html</u>


Plenary (5 mins)


- Count the sheep the children found at the beginning of the session to make sure you haven't lost any.
- Invite the children to think for a moment about any time when they have been lost. What did it feel like? What did it feel like when they were found? What would the sheep feel like when he was found? This is what Christians feel like when they know Jesus.


Extension


- Back in the classroom children can use small animals to re-tell the story.
- Look at ways in which the story of the Lost Sheep has been portrayed in art.













heritage learning welcome

